

England look to the future

England may have lost the chance of a second successive NatWest Series triumph but captain Alec Stewart has called on his men to stand firm.

The stand-in skipper, in charge due to Nasser Hussain's injury, has called on his team-mates to bounce back from recording their lowest ever one-day international total against the Aussies.

Immediately after his men slumped to 86 all out to lose by 125 runs, Stewart said his side are still gelling as a limited overs team.

He said: "No-one likes losing and we are certainly not enjoying this losing streak.

"We have to stick in there and try and overcome this dip in form - we haven't played well in this tournament.

"Both Nasser and Duncan (Fletcher) have said that this is a learning curve and we know that - but we still want to break this losing sequence." Stewart also saluted Australian pace duo of Glenn McGrath and Jason Gillespie, who destroyed the England batting line-up.

He added: "I try to deal with fact and not excuses, and the ball certainly moved around after the rain break. But you have to put the ball in the right areas and both McGrath and Gillespie certainly did that." And England have responded to their dismal run by adding a three-week tour of Zimbabwe to their already packed winter schedule.

In addition to tours of India and New Zealand, England will also play five one-dayers against Zimbabwe in early October in an attempt to increase their experience in the shortened version of the game.

They will play three matches in Harare followed by a further two in Bulawayo before returning home for a month and then flying out for their first Test series in India in eight years.

As for Australia and Pakistan, they know they will square up in The NatWest Series final at Lord's next Saturday - and the first of two dress-rehearsals is at Durham's impressive Chester-le-Street ground this weekend.

Steve Waugh's men claimed first blood with their comfortable win at Cardiff, and Waqar Younis will be firing his side up in a bid for revenge.

The NatWest Series 2001

CONTENTS

Match review - England v Australia

2001 fixtures, results & averages

Match preview - Australia v Pakistan


2

3

4



- 5 Regulations, umpires & 2002 fixtures
 - 6 2001 NatWest Series results & One day records





Group Standings

Name	Р	W	L	т	R/R	Pts
Australia	3	3	0	0	1.08	6
Pakistan	3	2	1	0	0.60	4
England	4	0	4	0	-1.25	0

Your NatWest Series Newswire contacts

NatWest: Octagon Marketing Lucinda Harding tel 07788 716032 Joss Sargent tel 07850 935685 Content: Press Association Phil Ascough tel 01430 455673 fax 0870 124 0815 e-mail phil.ascough@pa.press.net Newswire on line

Welcome to the latest issue of The NatWest Series Newswire.

Updated editions will be produced after each game and will be available in the press boxes at the match venues.

You can also download your own copy of the Newswire from the ECB website. Simply visit the site at ecb.co.uk, click on The NatWest Series references and follow the prompts.

You will need Adobe Acrobat software, which can be downloaded free of charge from adobe.com if you haven't already got it. The whole process should only take a few minutes and will enable you to print any or all of the Newswire pages.

A NatWest Series stats review will be sent by e-mail only after the Final.

To make sure you receive the file please send your e-mail address to phil.ascough@pa.press.net

"<mark>PA</mark>" Sport



14th June at Old Trafford

Match Review

ENGLAND slumped to their lowest total of all time and lost their ninth successive one-day international against Australia in The NatWest Series at Old Trafford to continue their poor run in limited overs cricket.

Chasing an adjusted target of 212 in 44 overs - with rain bringing a premature end to Australia's innings after they had progressed to 208 for seven in 48 overs - England collapsed to 86 all out in only 32.4 overs and slumped to a 125-run defeat.

It was their lowest total in the 329 one-day internationals they have played since the inaugural match in 1971 and eclipsed their previous worst of 93 recorded against Australia at Headingley in the 1975 World Cup semi-final.

It rules them out of the June 23 final of the competition at Lord's, which will now be contested between the world champions and Pakistan, and leaves them battling for pride in their remaining two fixtures over the next week

England had made an encouraging start to the match with Darren Gough and Andrew Caddick reducing Australia to 27 for three inside the opening nine overs before captain Steve Waugh and Michael Bevan forged a determined 66-run fourth-wicket partnership.

Waugh also teamed up with Damien Martyn to add a further 68 runs for the next wicket before Gough trapped him leg before to draw level with Ian Botham as England's leading one-day international wicket-taker with 145 victims.

Their reply was halted virtually from the start by impressive new ball spells from Glenn McGrath and Jason Gillespie, who reduced them to 40 for five inside the opening 17 overs.

Dominic Cork finished as England's top scorer with just 17 as six players were dismissed for single figure totals including three ducks

Alec Stewart

"We lost heavily and were never at the races. I'm not going to use excuses. The fact is that they bowled well in helpful conditions and we were not up to it.

"Ben Hollioake's bowling was very good -10 overs for 30 was very impressive - and he has grown in stature in each game he has played in this series.

"To keep them to 208 at the close of their innings was a good effort.

"But then you get the first four wickets knocked over early in our innings - and you do not recover from that.

"We're always concerned when we lose but with a number of players out, it's a large part of your side and you're always going to struggle against sides like this."

Steve Waugh

"I don't think he (Stewart) made any tactical errors out there.

"I thought he captained pretty well - but what can you do when your side gets bowled out for 86? He is the captain but he cannot work miracles."





Australia beat England by 125 runs (D/L Method)

Scorecard

AUSTRALIA				
Runs	6s	4s	Bls	Min
M L Hayden c Gough b Caddick0	0	0	4	2
†A C Gilchrist c Hollioake b Gough5	0	1	22	0
R T Ponting c Knight b Caddick21	0	4	25	0
M G Bevan c Stewart b Mullally	0	4	50	105
*S R Waugh Ibw b Gough64	0	7	83	170
D R Martyn not out51	0	5	79	102
A Symonds c Vaughan b Mullally11	0	1	15	19
I J Harvey c Trescothick b Mullally0	0	0	1	0
S K Warne not out14	0	1	13	10
Extras (lb2 nb3)5				
Total (for 7, 48 overs)208				
Fall: 1-0, 2-23, 3-27, 4-93, 5-161, 6-188, 7-1	89.			

Did Not Bat: J N Gillespie, G D McGrath.

Bowling: A R Caddick 10-2-45-2, D Gough 9-0-31-2, D G Cork 9-0-50-0, A D Mullally 10-1-50-3, B C Hollioake 10-0-30-0.

ENGLAND				
Runs	6s	4s	Bls	Min
M E Trescothick b McGrath15	0	1	43	78
N V Knight c Gilchrist b McGrath12	0	2	28	36
*†A J Stewart c Bevan b Gillespie0	0	0	3	2
M P Vaughan b Gillespie0	0	0	1	0
O A Shah c Ponting b Gillespie10	0	2	23	28
P D Collingwood c & b Symonds9	0	0	26	36
B C Hollioake st Gilchrist b Warne0	0	0	8	8
D G Cork c Hayden b Symonds17	0	3	18	13
D Gough Ibw b Warne2	0	0	12	9
A R Caddick not out8	0	1	12	20
A D Mullally c Gilchrist b Harvey6	0	1	23	16
Extras (lb1 w5 nb1)7				
Total (32.4 overs)86				
Fall 1 OF 0 00 0 00 4 40 F 40 6 40 7 6F	0.00	0.0	^	

Fall: 1-25, 2-26, 3-26, 4-40, 5-40, 6-40, 7-65, 8-69, 9-69. Bowling: G D McGrath 9-3-19-2, J N Gillespie 9-5-20-3, S K Warne 7-2-16-2, A Symonds 7-0-24-2, I J Harvey 0.4-0-6-1.

Umpires: J W Holder and J W Lloyds.

NatWest Man of the Match

Run Graph

Runs

10

250

200

150

100

50

Australia paceman Jason Gillespie ripped the heart out of the England innings with a magnificent display of accurate, lively and hostile fast bowling that the hosts were ill-equipped to combat. Gillespie was playing his first match of the tournament after an early tour hamstring strain - but showed the lay-off had done him no harm as he bowled nine tight overs, featuring five maidens and taking three wickets for just 20 runs. Captain Alec Stewart fell for a duck, Michael Vaughan also trudged off without making a single run and Owais Shah was dismissed for just 10.



Runs DNB Wickets 3 Catches 0

80.1 78.7 79.2

63.8 53.2 56.5

page

76.6 81.9

48.8 52.7

85.1


64.9

Fastest ball by:

Dismissal Speed:

Jason Gillespie

Bowling Speeds England Name Max Min Ave (mph) (mph)(mph) Australia England A.B.Caddick 88 2 64 4 83 7 Overs Australia D.G.Cork 81.8 68.0 78.8 D.Gough B.C.Hollioake 88.3 83.4 86.1 81.3 66.3 76.6 81.9 65.6 78.3 17 7 A.D.Mullally 35 26 Runs 10 15 61 37 20 83 45 25 98 66 Fastest ball by: Gough 88.3 mph Highest average: Gough, 86.1 mph 30 116 78 Highest Recorded 35 136 86 Dismissal Speed: Gough: Speed – 86.2 mph 40 163 -45 189 (Wicket of Gilchrist, ct Hollioake) Overs 50 208 20 30 40 50 Australia Name Max Min Ave Best Innings Steve Waugh 64 off 83 balls in 170 minutes (mph) (mph)(mph) J.N.Gillespie 91.3 81.9 86.7



"PA" SPORT



AUSTRALIA

PAKISTAN



Pakistan Squad

1 Saeed Anwar

16th June at Chester-le-Street

Match Preview

PAKISTAN captain Wagar Younis has asked his side for more of the same when they take on Australia at Chester-le-Street in a practice run for next Saturday's NatWest Series final

England's thrashing at the hands of the Aussies under the lights at Old Trafford on Thursday finally wiped out the hosts' dreams of securing a place in the Lord's showpiece.

Now Pakistan and Australia know they will perform at the home of cricket, whatever the results when the sides meet at Durham's Riverside ground and at Trent Bridge on Tuesday.

Younis is guarding against complacency, however, and demanding a repeat performance of Tuesday's narrow victory against England, when Pakistan edged home by just two runs.

Younis said: "I was very happy with the run-outs and the fielding - it was magic.

"Our guys played really well, especially Yousuf Youhana and Younis Khan. We really needed a partnership, and the bowling supported it.

"In the last over, Saqlain kept his nerve and got (Marcus) Trescothick's wicket which was the vital one. It was a great catch by Shahid Afridi and it gave us the game. Australia captain Steve Waugh is likely to once again shuffle his pack after using the full depth of his squad so far in the tournament.

The world's leading one-day batsman Michael Bevan was left out when the Aussies met England for the first time, while the captain's brother Mark did not feature in the Old Trafford encounter.

Waugh also has an impressive array of bowling talent at his disposal with Jason Gillespie making a major impact in his first outing of The Natwest Series, taking England three wickets in Manchester.

Wicketkeeper and opening batsman Adam Gilchrist is one player in need of a good score at the top of the order after failing in all three of his innings so far.

Key Players

Wagar Younis

Pakistan captain Wagar Younis is one of the most feared bowlers in world cricket and is capable of unnerving even the most composed of one-day batsmen. Against England on Tuesday, Younis' tight spell of 10 overs for 20 runs - including two wickets - proved vital as his side won by just two runs.

Damien Martyn

Australia's Damien Martyn proved his huge worth to his country by making a crucial batting contribution against England at Old Trafford. After early wickets tumbled, captain Steve Waugh and Martyn remained calm. Martyn made an impressive unbeaten 51 before the heavens opened to end the innings two overs early.

Weather Outlook

It will be a generally cold and cloudy day with outbreaks of light rain, interspersed with drier, brighter periods. A moderate north-easterly wind. Max temp 11-12C (52-54F)

Recent Meetings

2nd February 2000

Melbourne: Australia beat Pakistan by 6 wickets Pakistan 154 (47.2 overs) (G.D.McGrath 3-17, B.Lee 3-18); Australia 155 for 4 (42.4 overs) (M.G.Bevan 54, R.T.Ponting 50)

4th February 2000

Svdnev: Australia beat Pakistan by 152 runs Australia 337 for 7 (50 overs) (R.T.Ponting 78, M.E.Waugh 53, A.C.Gilchrist 51); Pakistan 185 (36.3 overs) (G.D.McGrath 5-49, B.Lee 3-51)

9th June 2001

Cardiff: Pakistan lost to Australia by 7 wickets

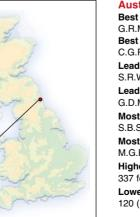
Pakistan 257 (49.5 overs) (Yousuf Youhana 91*, Rashid Latif 66. S.K.Warne 3-52): Australia 258 for 3 (45.4 overs) (R.T.Ponting 70,

M.G.Bevan 56*, S.R.Waugh 54*)

Australia v Pakistan Stats Archive

Australia Batting Averages (v Pakistan)									
Name	М	1	NO	Runs	HS	Avge			
M.G.Bevan	20	18	6	798	83	66.50			
R.T.Ponting	13	13	1	568	124*	47.33			
A.C.Gilchrist	12	12	0	391	103	32.58			
A.Symonds	8	4	0	127	47	31.75			
S.R.Waugh	41	39	8	947	82	30.54			
D.R.Martyn	12	10	4	172	50	28.66			
M.E.Waugh	27	25	2	635	121*	27.60			
S.K.Warne	14	9	2	83	30	11.85			
D.W.Fleming	10	3	1	14	10	7.00			
G.D.McGrath	18	6	3	1	1	0.33			
I.J.Harvev	1	0	0	0	0	-			

Australia Bowling Averages (v Pakistan)									
Name	o	М	R	W	Avge	Best	Econ		
I.J.Harvey	10	2	39	2	19.50	2-39	3.90		
G.D.McGrath	166.2	21	693	33	21.00	5-49	4.16		
S.K.Warne	132.1	14	546	25	21.84	4-33	4.13		
D.W.Fleming	89	9	390	15	26.00	4-49	4.38		
A.Symonds	43.2	2	183	7	26.14	3-34	4.22		
M.G.Bevan	43	1	195	7	27.85	3-36	4.53		
S.R.Waugh	168.5	4	774	20	38.70	4-48	4.58		
M.E.Waugh	43.2	1	238	5	47.60	2-43	5.49		
R.T.Ponting	4	0	21	0	-	-	5.25		
D.R.Martyn	7	0	57	0	-	-	8.14		



"PA" WEATHERCENTRE

Australia against Pakistan

Best Individual Score G.R.Marsh 125* (Melbourne 1988/89) **Best Innings Bowling** C.G.Rackemann 5/16 (Adelaide 1983/84) Leading run-scorer S.R.Waugh 947 (41 matches) Leading wicket-taker G.D.McGrath 33 (18 matches) Most hundreds S.B.Smith 1 (3 matches) Most fifties (including hundreds) M.G.Bevan 9 (20 matches) Highest Team Total 337 for 7 (Sydney 1999/00) Lowest Innings Total 120 (Hobart 1996/97)

Pakistan against Australia

Best Individual Score ljaz Ahmed 111 (Lahore 1998/99) Best Innings Bowling Wasim Akram 5/21 (Melbourne 1984/85) Leading run-scorer Javed Miandad 1019 (35 matches) Leading wicket-taker Wasim Akram 57 (41 matches) Most hundreds Zaheer Abbas 2 (11 matches) Most fifties (including hundreds) Javed Miandad 7 (35 matches) **Highest Team Total** 315 for 8 (Lahore 1998/99) Lowest Innings Total 132 (Lord's 1999)



Yousuf Youhana 11 1 409 100 40.9 Inzamam-ul-Haq 21 21 3 615 91* 34.1 Abdur Razzaq 8 8 1 222 60 31.7 Rashid Latif 9 7 2 143 66 28.6 Shoaib Akhtar 12 8 6 54 36 27.0 Saeed Anwar 23 23 1 543 104* 24.6 Wasim Akram 41 37 3 654 86 19.2 Shahid Afridi 11 10 205 45 18.6 Azhar Mahmood 9 9 2 126 65* 18.0 Waqar Younis 21 15 5 150 37 15.0 Younis Khan 1 1 0 13 13.0 13.0					Juicenn						
Name M I NO Runs HS Avg Yousuf Youhana 11 11 1 40.9 100 40.9 Inzamam-ul-Haq 21 21 3 615 91* 34.1 Abdur Razzaq 8 8 1 222 60 31.7 Rashid Latif 9 7 2 143 66 28.6 Shoaib Akhtar 12 8 6 54 36 27.0 Saeed Anwar 23 23 1 543 104* 24.6 Wasim Akram 41 37 3 654 86 19.2 Shahid Afridi 11 10 205 45 18.6 Azhar Mahmood 9 9 2 126 65* 18.0 Waqar Younis 21 15 5 150 37 15.0 Younis Khan 1 1 0 13 13 13.0											
Name M I NO Runs HS Avg Yousuf Youhana 11 11 1 40.9 100 40.9 Inzamam-ul-Haq 21 21 3 615 91* 34.1 Abdur Razzaq 8 8 1 222 60 31.7 Rashid Latif 9 7 2 143 66 28.6 Shoaib Akhtar 12 8 6 54 36 27.0 Saeed Anwar 23 23 1 543 104* 24.6 Wasim Akram 41 37 3 654 86 19.2 Shahid Afridi 11 10 205 45 18.6 Azhar Mahmood 9 9 2 126 65* 18.0 Waqar Younis 21 15 5 150 37 15.0 Younis Khan 1 1 0 13 13 13.0											
Yousuf Youhana 11 1 409 100 40.9 Inzamam-ul-Haq 21 21 3 615 91* 34.1 Abdur Razzaq 8 8 1 222 60 31.7 Rashid Latif 9 7 2 143 66 28.6 Shoaib Akhtar 12 8 6 54 36 27.0 Saeed Anwar 23 23 1 543 104* 24.6 Wasim Akram 41 37 3 654 86 19.2 Shahid Afridi 11 11 0 205 45 18.6 Azhar Mahmood 9 9 2 126 65* 18.0 Waqar Younis 21 15 5 150 37 15.0 Younis Khan 1 1 0 13 13.0 13.0	Pakistan Batting Averages (v Australia)										
Inzamam-ul-Haq 21 21 3 615 91* 34.1 Abdur Razzaq 8 8 1 222 60 31.7 Rashid Latif 9 7 2 143 66 28.6 Shoaib Akhtar 12 8 6 54 36 27.0 Saeed Anwar 23 23 1 543 104* 24.6 Wasim Akram 41 37 3 654 86 19.2 Shahid Afridi 11 11 0 205 45 18.6 Azhar Mahmood 9 9 2 126 65* 18.0 Waqar Younis 21 15 5 150 37 15.0	Name	M	- I	NO	Runs	HS	Avge				
Abdur Razzaq 8 8 1 222 60 31.7 Rashid Latif 9 7 2 143 66 28.6 Shoaib Akhtar 12 8 6 54 36 27.0 Saeed Anwar 23 23 1 543 104* 24.6 Wasim Akram 41 37 3 654 86 19.2 Shahid Afridi 11 10 205 45 18.6 Azhar Mahmood 9 9 2 126 65* 18.0 Waqar Younis 21 15 5 150 37 15.0 Younis Khan 1 1 0 13 13.0	Yousuf Youha	na 11	11	1	409	100	40.90				
Rashid Latif 9 7 2 143 66 28.6 Shoaib Akhtar 12 8 6 54 36 27.0 Saeed Anwar 23 23 1 543 104* 24.6 Wasim Akram 41 37 3 654 86 19.2 Shahid Afridi 11 10 205 45 18.6 Azhar Mahmood 9 9 2 126 65* 18.0 Waqar Younis 21 15 5 150 37 15.0 Younis Khan 1 1 0 13 13 13.0	Inzamam-ul-Ha	iq 21	21	3	615	91*	34.16				
Shoaib Akhtar 12 8 6 54 36 27.0 Saeed Anwar 23 23 1 543 104* 24.6 Wasim Akram 41 37 3 654 86 19.2 Shahid Afridi 11 10 205 45 18.6 Azhar Mahmood 9 2 126 65* 18.0 Waqar Younis 21 15 5 150 37 15.0 Younis Khan 1 1 0 13 13 13.0	Abdur Razzaq	8	8	1	222	60	31.71				
Saeed Anwar 23 23 1 543 104* 24.6 Wasim Akram 41 37 3 654 86 19.2 Shahid Afridi 11 11 0 205 45 18.6 Azhar Mahmood 9 9 2 126 65* 18.0 Waqar Younis 21 15 5 150 37 15.0 Younis Khan 1 1 0 13 13 13.0	Rashid Latif	9	7	2	143	66	28.60				
Wasim Akram 41 37 3 654 86 19.2 Shahid Afridi 11 11 0 205 45 18.6 Azhar Mahmood 9 9 2 126 65* 18.0 Waqar Younis 21 15 5 150 37 15.0 Younis Khan 1 0 13 13 13.0	Shoaib Akhtai	• 12	8	6	54	36	27.00				
Shahid Afridi 11 11 0 205 45 18.6 Azhar Mahmood 9 9 2 126 65* 18.0 Waqar Younis 21 15 5 150 37 15.0 Younis Khan 1 0 13 13 13.0	Saeed Anwar	23	23	1	543	104*	24.68				
Azhar Mahmood 9 2 126 65* 18.0 Waqar Younis 21 15 5 150 37 15.0 Younis Khan 1 0 13 13 13.0	Wasim Akram	41	37	3	654	86	19.23				
Waqar Younis 21 15 5 150 37 15.0 Younis Khan 1 1 0 13 13 13.0	Shahid Afridi	11	11	0	205	45	18.63				
Younis Khan 1 1 0 13 13 13.0	Azhar Mahmo	od 9	9	2	126	65*	18.00				
	Waqar Younis	21	15	5	150	37	15.00				
Saglain Mushtag15 12 3 105 37* 11.6	Younis Khan	1	1	0	13	13	13.00				
	Saqlain Mush	t aq 15	12	3	105	37*	11.66				

			0		0	0	0.00			
Pakistan Bowling Averages (v Australia)										
Name	0	М	R	w	Avge	Best	Econ			
Saqlain Mushtaq	130.2	7	530	25	21.20	5-29	4.06			
Wasim Akram	372.2	28	1527	57	26.78	5-21	4.10			
Abdur Razzaq	58.5	1	280	9	31.11	4-23	4.75			
Shoaib Akhtar	92	7	531	16	33.18	3-31	5.77			
Shahid Afridi	76.3	0	388	9	43.11	2-1	5.07			
Waqar Younis	174.5	12	817	18	45.38	3-55	4.67			
Saeed Anwar	9	0	49	1	49.00	1-15	5.44			
Azhar Mahmood	1 59	1	331	3	110.33	1-37	5.61			

3

0 00

5 Steve Waugh (c)	3 Wasim Akram
6 Mark Waugh	4 Younis Khan
11 Glenn McGrath	6 Rashid Latif (wk)
12 Michael Bevan	8 Inzamam-ul-Haq
14 Ricky Ponting	9 Saqlain Mushtaq
15 Wade Seecombe	10 Shahid Afridi
17 Damien Fleming	11 Azhar Mahmood
18 Adam Gilchrist	12 Abdur Razzaq
	13 Yousuf Youhana
23 Shane Warne	14 Shoaib Akhtar
28 Matthew Hayden	15 Fazir Iqbal
29 Ian Harvey	17 Imran Nazir
30 Damien Martyn	18 Shoaib Malik
39 Andy Symonds	99 Waqar Younis (c)
59 Nathan Bracken	— Saleem Elahi

Australia Squad

4 Jason Gillespie

The NatWest Series 2001



.....this years results & averages

Fixtures & Results

Date	Fixture/Result	Venue	Umpires	Man of the Match
Thu 7	Pak beat Eng by 108 runs	*Edgbaston	B Duddleston & JH Hampshire	Saeed Anwar
Sat 9	Aus beat Pak by 7 wickets	Cardiff	A G T Whitehead and P Willey	Ricky Ponting
Sun 10	Aus beat Eng by 5 wickets	Bristol	J H Hampshire and R Julian	Ricky Ponting
Tue 12	Pak beat Eng by 2 runs	Lord's	N A Mallender and K E Palmer	Marcus Trescothick
Thu 14	Aus beat Eng by 125 runs (D/L)	*Old Trafford	J W Holder and J W Lloyds	Jason Gillespie
Sat 16	Pakistan v Australia	Chester-le-Street		
Sun 17	England v Pakistan	Headingley		
Tue 19	Pakistan v Australia	*Trent Bridge		
Thu 21	England v Australia	The Oval		
Sat 23	FINAL	Lord's		
*Day/Night match				

Australia

Australia Tournament Batting Averages										
Name	М	1	NO	Runs	HS	Avge				
S.R.Waugh	3	3	2	144	64	144.00				
D.R.Martyn	3	2	1	97	51*	97.00				
M.G.Bevan	2	2	1	93	56*	93.00				
R.T.Ponting	3	3	0	193	102	64.33				
M.E.Waugh	2	2	0	93	47	46.50				
I.J.Harvey	3	2	1	19	19*	19.00				
A.Symonds	3	2	0	34	23	17.00				
A.C.Gilchrist	3	3	0	22	13	7.33				
M.L.Hayden	2	1	0	0	0	0.00				
S.K.Warne	3	1	1	14	14*	-				
G.D.McGrath	3	0	0	0	0	-				
J.N.Gillespie	1	0	0	0	0	-				
B.Lee	2	0	0	0	0	-				
Australia To	urname	nt E	Bowl	ing Av	erages	;				
Name	0	Μ		RW	Avge	Best				
J.N.Gillespie	9	5	5 2	20 3	6.66	3-20				
G.D.McGrath	28.5	6	-	86 5	17.20	2-19				
S.K.Warne	26	2		16 5	23.20	3-52				
I.J.Harvey	20.4	2		04 3	34.66	2-39				
A.Symonds	14	0) 7	'1 2	35.50	2-24				
B.Lee	20	2	! 1·	40 3	46.66	2-55				
M.G.Bevan	2	0) 1	2 0	-	-				
D.R.Martyn	4	0) 2	21 0	-	-				
M.E.Waugh	8	0) 2	27 0	-	-				

Australia Ca	reer Ba	atting	g Ave	erages		
Name	М	1	NO	Runs	HS	Avge
M.G.Bevan	161	143	50	5378	108*	57.82
R.T.Ponting	121	121	13	4440	145	41.11
D.R.Martyn	77	64	23	1679	144*	40.95
M.E.Waugh	234	227	19	8338	173	40.08
M.L.Hayden	25	23	2	780	111	37.14
A.C.Gilchrist	116	112	4	3622	154	33.53
S.R.Waugh	314	280	57	7326	120*	32.85
A.Symonds	42	30	6	658	68*	27.41
I.J.Harvey	33	25	8	359	47*	21.11
S.K.Warne	165	90	26	821	55	12.82
D.W.Fleming	86	30	17	130	29	10.00
J.N.Gillespie	22	14	3	105	26	9.54
G.D.McGrath	138	41	24	70	11	4.11
N.W.Bracken	9	0	0	0	0	-

Australia Career Bowling Averages							
Name	0	M Ì	R	Ŵ	Avge	Best	
G.D.McGrath	1232	146	4906	209	23.47	5-14	
S.K.Warne	1520.3	96	6424	257	24.99	5-33	
D.W.Fleming	749.5	59	3327	133	25.01	5-36	
J.N.Gillespie	195.1	15	868	31	28.00	4-26	
A.Symonds	227.2	5	1115	38	29.34	4-11	
S.R.Waugh	1470.3	56	6702	195	34.36	4-33	
N.W.Bracken	72	7	344	10	34.40	2-21	
R.T.Ponting	24	0	104	3	34.66	1-12	
M.E.Waugh	603.3	11	2892	83	34.84	5-24	
I.J.Harvey	259.1	15	1211	34	35.61	4-28	
M.G.Bevan	322.2	4	1624	35	46.40	3-36	
D.R.Martyn	98.4	2	503	9	55.88	2-21	
M.L.Hayden	1	0	18	0	-	-	

England						
England Tourn						
Name	М		NO	Runs	HS	Avge
M.E.Trescothick	4	4	0	249	137	62.25
N.V.Knight	4	4	1	156	84	52.00
O.A.Shah	3	3	1	100	62	50.00
A.R.Caddick	2	2	1	18	10	18.00
B.C.Hollioake	4	4	1	43	37*	14.33
D.G.Cork	4	3	0	38	18	12.66
A.D.Brown	2	2	0	20	12	10.00
A.J.Stewart	4	4	0	39	25	9.75
P.D.Collingwood	2	2	0	11	9	5.50
A.D.Mullally	4	3	1	10	6	5.00
D.Gough	4	3	0	9	6	3.00
M.A.Ealham	3	2	0	4	4	2.00
M.P.Vaughan	3	3	0	5	5	1.66
R.D.B.Croft	1	0	0	0	0	-
England Tourn	amer	nt Bo	owlir	ng Ave	rages	
Name	0	М	F		Ävge	Best
A.R.Caddick	20	3	8	2 4	20.50	2-37
D.Gough	39	3	16	6 7	23.71	2-31
A.D.Mullally	40	3	19		27.28	3-50
D.G.Cork	36	0	18		45.75	2-44
M.A.Ealham	25.3	0	12	27 1	127.00	1-32
M.P.Vaughan	2	0	1	70	-	-
P.D.Collingwood	2	0	1	8 0	-	-
R.D.B.Croft	7	0	4	6 0	-	-
B.C.Hollioake	26	0	14	17 0	-	-
England Caree Name O.A.Shah	М З	ĭ 3	NO 1	Runs 100	HS 62	Avge 50.00
M.E.Trescothick	19	19	1	738	137	41.00
N.V.Knight	58	58	6	2087	125*	40.13
G.P.Thorpe	68	64	11	2099	89	39.60
A.J.Stewart	144	139	11	4060	116	31.71
A.D.Brown	15	15	0	353	118	23.53
B.C.Hollioake	11	10	1	165	63	18.33
M.A.Ealham	64	45	4	716	45	17.46
R.D.B.Croft	49	35	12	324	32	14.08
D.G.Cork	29	18	2	170	31*	10.62
D.Gough	93	60	23	375	45	10.13
A.R.Caddick	33	20	9	103	21*	9.36
M.P.Vaughan	5	5	0	40	26	8.00
A.D.Mullally	48	23	9	84	20	6.00
P.D.Collingwood	2	2	0	11	9	5.50
England Caree	er Bov	wline	a Av	erades	5	
Name	0	M	F		Avge	Best
M.E.Trescothick	6.4	0	3		19.00	2-7
D.Gough	859.5	77	35			5-44
A.R.Caddick	304	45	11		25.84	4-19
A.D.Mullally	435.4	46	16		26.53	4-18
D.G.Cork	276	18	12		32.15	3-27
M.A.Ealham	537	32	21		32.13	5-15
R.D.B.Croft	404	23	17		39.13	3-51
G.P.Thorpe	404 20	23	9		48.50	2-15
B.C.Hollioake	20 51	0	26		134.50	2-13
A.D.Brown	1	0	20		104.00	2-43
P.D.Collingwood	2	0	1		-	-
M.P.Vaughan	3	0	2			-
w.i vaugnan	5	0	2	0	-	-

Pakistan							
Pakistan Tournament Batting Averages							
Name	М	1 1	i or	Runs	нs	Avge	
Yousuf Youhana	3	3	1	184	91*	92.00	
Azhar Mahmood	3	3	2	65	38*	65.00	
Saeed Anwar	2	2	0	112	77	56.00	
Rashid Latif	3	2	0	89	66	44.50	
Inzamam-ul-Haq	3	3	0	79	79	26.33	
Shahid Afridi	3	3	0	66	30	22.00	
Younis Khan	3	3	0	63	41	21.00	
Waqar Younis	3	2	1	16	14	16.00	
Saleem Elahi	1	1	0	15	15	15.00	
Shoaib Malik	1	1	0	9	9	9.00	
Abdur Razzaq	3	3	0	21	9	7.00	
Saglain Mushtag	3	1	0	2	2	2.00	
Shoaib Akhtar	1	1	0	1	1	1.00	
Wasim Akram	1	1	1	4	4*	-	
Pakistan Tour	name	nt Bo	owlin	iq Ave	rages		
Name	0	М	R		Avge	Best	
Wagar Younis	23	2	92		23.00	2-20	
Saglain Mushtag	27.4	0	11		23.00	2-20	
Shahid Afridi	22.2	2	93		23.25	3-15	
Abdur Razzag	26	0	10		26.75	2-41	
Shoaib Akhtar	5	õ	41		41.00	1-41	
Azhar Mahmood	28	õ	13		66.50	2-46	
Wasim Akram	7	2	20		-		
Shoaib Malik	4	0	39	0	-	-	
Pakistan Care	er Ba	tting	Ave	rages			
Name	Μ	Ĩ	NO	Runs	HS	Avge	
Inzamam-ul-Haq	246	233	34	8005	137*	40.22	
Saeed Anwar	225	222	17	8198	194	39.99	
Yousuf Youhana	81	77	13	2554	104*	39.90	
Saleem Elahi	26	26	2	716	102*	29.83	
Abdur Razzaq	81	68	14	1314	75*	24.33	
Shahid Afridi	130	126	5	2932	109	24.23	
Younis Khan Faisal Iqbal	27 2	26 2	1	532 21	59 17*	21.28	
Imran Nazir	34	2 34	0	21 683	80	21.00 20.08	
Azhar Mahmood	105	80	18	1155	67	18.62	
Rashid Latif	103	68	18	837	66	16.74	
Wasim Akram	317	249	44	3283	86	16.01	
Shoaib Malik	17	11	2	139	44	15.44	
Shoaib Akhtar	45	22	16	85	36	14.16	
Saqlain Mushtaq	141	83	29	647	37*	11.98	
Waqar Younis	211	113	40	815	37	11.16	
Mohammad Sami	4	2	2	5	4*	-	
Pakistan Care	er Bo	wlind	a Ave	erades	;		
Name	. <u> </u>	M	R		Avge	Best	
Imran Nazir	4.1	0	19		19.00	1-3	
Saglain Mushtag	1230.5		525		20.60	5-20	
Shoaib Akhtar	337.5		155		20.94	5-19	
Wasim Akram	2711.1	211	104	99 440	23.86	5-15	
Waqar Younis	1734.2		799	1 334	23.92	6-26	
Abdur Razzaq	634.3	42	276	8 115	24.06	5-31	
Inzamam-ul-Haq	6.4	0	52		26.00	1-4	
Azhar Mahmood	802.2	48	360	8 105	34.36	6-18	
Saeed Anwar	36.2	3	17		35.20	2-9	
Shoaib Malik	133.1	3	61		36.29	2-21	
Shahid Afridi	792.4		374		42.02	5-40	
Mohammad Sami		2	13		45.66	2-41	
Younis Khan	13	1	57		57.00	1-28	
Faisal Iqbal	2	0	16	5 0	-	-	

"PA" SPORT

The NatWest Series 2001



....about this years tournament & 2002 fixtures

How It Works

Umpires List

O All matches will consists of one innings per side and each innings will be limited to 50 overs. A minimum of 25 overs per team shall constitute a match.

O Matches shall be of one day's scheduled duration with the exception of the final, for which a reserve day has been allocated in case of weather interruption.

O In matches without a reserve day there is provision for for up to 60 minutes of extra official playing time in day matches and and up to 30 minutes in floodlit matches to make up for time lost.

O Play is scheduled to start at 10.45am with an interval of 45 minutes at 2.15pm and close of play at 6.30pm.

O At floodlit matches play is scheduled to start at 2.30pm with an interval of 45 minutes at 6pm and close of play at 10.15pm.

O Two drinks intervals, each one hour and 10 minutes apart, are permitted for each innings.

O Where play is delayed or interrupted the umpires will reduce the length of the interval between innings. If up to 60 minutes are lost the interval will be reduced to 30 minutes. If between 60 and 120 minutes are lost the interval will be reduced to 20 minutes. If more than 120 minutes or ln games without a reserve day there is provision for up to 60 minutes for floodlit matches. O If the innings of the team batting first is completed prior to the scheduled time for the interval, the interval shall take place immediately and the innings of the team batting second will commence correspondingly earlier.

O For the first 15 overs only two fieldsmen are permitted to be outside the field restriction marking at the instant of delivery. This restriction will be lifted earlier in circumstances where the number of overs is reduced.

O No bowler shall bowl more than 10 overs in an innings. In a delayed or interrupted match where the overs are reduced no bowler may bowl more than one-fifth of the total overs allowed.

 ${\rm O}$ A no ball will be called for short-pitched bowling. The penalty will be one run plus any runs scored.

O Umpires have been instructed to apply a very strict and consistent interpretation in calling wides. The penalty will be one run plus any runs scored.

 ${\rm O}$ In line with the ICC Code of Conduct, fines may be imposed for slow over rates.

O Teams will play each other three times in the group stage and score two points for a win and one point for a tie or no result.

O If the scores in a match are level the result shall be a tie and no account shall be taken of the number of wickets that have fallen.

O The top two teams in the group will contest the final. In the event of teams finishing on equal points the right to play in the final will be decided according to:

The most wins in the group matches;

The team that won the most matches between the tied sides;

The team with the higher run rate;

The team that has taken the higher number of

wickets per balls; In the event that teams are still level they will draw lots. Barry Dudleston Born: 16/07/1945. Ex-Leicestershire and Gloucestershire. Right hand opening bat, slow left arm bowler, occasional wicketkeeper International umpiring record; First Test: England v West Indies at Edgbaston in 1991. Total Tests: 2. First one-day international: England v Pakistan at Trent Bridge in 1992. Total one-day internationals: 4.

John Hampshire Born: 10/02/1941. Ex-England, Yorkshire and Derbyshire. Right hand bat, leg spin bowler International umpiring record First Test: England v Australia at Old Trafford in 1989. Total Tests: 16. First oneday international: England v Australia at Trent Bridge in 1989. Total one-day internationals: 20.

Ray Julian Born: 23/08/1936. Ex-Leicestershire. Right hand bat, wicketkeeper. **International umpiring record** First oneday international: England v India at The Oval in 1996. Total one-day internationals: 6

Neil Mallender Born: 13/08/1961. Ex-England, Northamptonshire and Somerset. Right hand bat, right arm medium-fast bowler. Total one-day internationals: 1.

Alan Whitehead Born: 28/10/1940. Ex-Somerset. Left hand bat, slow left arm bowler. International umpiring record First Test: England v India at The Oval in 1982. Total Tests: 5. First one-day international: Canada v Pakistan, Headingley, 1979. Total one-day internationals: 14.

David Constant Born: 09/11/1941. Ex-Kent, Leicestershire. Left hand bat, slow left arm bowler. International umpiring record First Test: England v Pakistan at Lord's in 1971. Total Tests: 36. First one-day

international: England v Australia at Edgbaston in 1972. Total one-day internationals: 32.

Peter Willey Born: 06/12/1949. Ex-England, Leicestershire and Northamptonshire. Right hand bat, off-break bowler. International umpiring record First Test: West Indies v New Zealand at Bridgetown, Barbados in 1996. Total Tests: 23. First one-day international: England v India at The Oval in 1996. Total one-day internationals: 22.

David Shepherd Born: 27/12/1940. Ex-Gloucestershire. Right hand bat, right arm medium bowler. International umpiring record First Test: England v Australia at Old Trafford in 1985. Total Tests: 56. First one-day international: Pakistan v Sri Lanka at Swansea in 1983. Total one-day internationals: 96.

Merv Kitchen Born: 01/08/1940. Ex-Somerset. Left-hand bat, right arm medium bowler. **International umpiring record** First Test: England v New Zealand at Lord's in 1990. Total Tests: 20. First one-day international: Australia v Zimbabwe at Trent Bridge in 1983. Total one-day internationals: 27.

The Duckworth Lewis System

IF matches are rain-affected the Duckworth Lewis system is used to reset targets. The system is based on what percentage of its resources (overs and wickets) a team have left. With 50 overs left and 10 wickets remaining, a team has 100 per cent of its resources left. The table shows the percentage of resources at other stages in the innings. The procedure for working out targets is as follows:

 For each innings: Use the table to calculate the resource percentage lost by the interruption and therefore calculate the resource percentage still available.

2) If team 2 have less resources available than team 1, calculate the ratio of the resources available to both teams. Team 2's revised target is obtained by scaling down team 1's score by this ratio.

3) If team 2 have more resources available than team 1, calculate the amount by which team 2's resources exceeds team 1's.

Ken Palmer Born: 22/04/1937. Ex-England and Somerset. Right hand bat, right arm fast-medium bowler. International umpiring record First Test: England v Pakistan at Edgbaston in 1978. Total Tests 22. First one-day international: England v Australia at The Oval in 1977. Total one-day internationals: 23.

John Holder Born: 19/03/1945. Ex-Hampshire. Right hand bat, right arm fast-medium bowler. International umpiring record First Test: England v Sri Lanka at Lord's in 1988. Total Tests: 10. First one-day international: England v Sri Lanka at The Oval in 1988. Total one-day internationals: 18.

Jeremy Lloyds Born: 17/11/1954. Ex-Somerset and Gloucestershire. Left hand bat, off break bowler. International umpiring record First one-day international: West Indies v Zimbabwe at Bristol in 2000. Total one-day internationals: 2.

Allan Jones Born: 09/12/1947. Ex-Sussex, Somerset, Middlesex and Glamorgan. Right hand bat, right arm fast bowler. International umpiring record; First one-day international: England v India at Old Trafford, 1996. Total one-day internationals: 1.

George Sharp Born: 12/03/1950. Ex-Northamptonshire. Right hand bat, left arm medium bowler. International umpiring record First Test: England v India at Trent Bridge in 1996. Total Tests 13. First one-day international: India v Sri Lanka at Singapore in 1995/96. Total one-day internationals: 24.

Match Referee

Brian Hastings Born: 23/03.1940. Ex-New Zealand. Right hand bat, leg break. International refereeing record First Test: Pakistan v Sri Lanka at Rawalpindi in 1999/2000. Total Tests: 8. First one-day international: Pakistan v Sri Lanka at Karachi in 1999/2000. Total one-day internationals: 11.

2002 NatWest Series Fixtures

Date	Fixture	Venue
	JUNE	
Thu 27	England v Sri Lanka	*Nottingham
Sat 29	England v India	Lord's
Sun 30	India v Sri Lanka	The Oval
	JULY	
Tue 02	England v Sri Lanka	Leeds
Thu 04	England v India	*Chester-le-Street
Sat 06	India v Sri Lanka	Birmingham
Sun 07	England v Sri Lanka	Manchester
Tue 09	England v India	The Oval
Thu 11	India v Sri Lanka	*Bristol
Sat 13	Final	Lord's
* Day/Ni	ght match	

Work this out as a percentage of 225 (the average 50-over score in ECB matches and one-day internationals). This gives the extra runs to add to team score to give team 2's target.

	V	VICKE	TS L	OST	
	0	2	5	7	9
)	100	83.8	49.5	26.5	7.6
)	90.3	77.6	48.3	26.4	7.6
)	77.1	68.2	45.7	26.2	7.6
5	68.5	61.8	43.4	25.9	7.6
)	58.9	54.0	40.0	25.2	7.6
)	34.1	32.5	27.5	20.6	7.5
)) 5)	0 100 90.3 0 77.1 5 68.5 0 58.9	0 2 100 83.8 90.3 77.6 77.1 68.2 68.5 61.8 5 58.9 54.0	0 2 5 100 83.8 49.5 90.3 77.6 48.3 77.1 68.2 45.7 68.5 61.8 43.4 5 58.9 54.0 40.0	100 83.8 49.5 26.5 90.3 77.6 48.3 26.4 77.1 68.2 45.7 26.2 68.5 61.8 43.4 25.9 5 58.9 54.0 40.0 25.2



Leading Runscorers

S B Tendulkar (India)

M.Azharuddin (India)

D.L.Haynes (West Indies)

P.A.de Silva (Sri Lanka)

Saeed Anwar (Pakistan)

A.Ranatunga (Sri Lanka)

Leading Wicket-takers

Wasim Akram (Pakistan)

Waqar Younis (Pakistan)

Saglain Mushtag (Pakistan)

M.Muralitharan (Sri Lanka)

C.A.Walsh (West Indies)

Leading Dismissals

Moin Khan (Pakistan)

P.J.L.Dujon (West Indies)

R.S.Kaluwitharana (Sri Lanka)

A.C.Gilchrist (Australia)

I.A.Healy (Australia)

A.A.Donald (South Africa)

A.Kumble (India)

J.Srinath (India)

Kapil Dev (India)

S.K.Warne (Australia)

S.R.Waugh (Australia)

Inzamam-ul-Haq (Pakistan) 8005

Javed Miandad (Pakistan) 7381

M.E.Waugh (Australia)

Runs

10179

9377

8648

8430

8338

8198

7454

7326

Wkts

440

334

274

261

257

255

253

236

227

226

257

234

202

178

175

Dismissals

Mtchs

268

334

238

275

234

225

246

269

233

314

Mtchs

317

211

208

192

165

141

225

165

205

136

Mtchs

182

168

166

111

155

122

140

165

91

112

.....last years tournament & ODI records

The NatWest Series Results 2000



Match 1 6th Jul 2000

Bristol: West Indies lost to Zimbabwe by 6 wickets. West Indies 232 for 7 (50 overs) (B.C.Lara 60, W.W.Hinds 51); Zimbabwe 233 for 4 (45 overs) (N.C.Johnson 95*). Man of the Match: N C Johnson

Match 2 8th Jul 2000

The Oval: England lost to Zimbabwe by 5 England 207 (50 overs) wickets. (M.E.Trescothick 79, G.A.Hick 50, G.W.Flower 3-9, P.A.Strang 3-36); Zimbabwe 210 for 5 (48.2 overs) (A.D.R.Campbell 80, A.Flower 61). Man of the Match: A D R Campbell

Match 3 9th July 2000

Lord's: England v West Indies. No result (1 pt each). England 158 for 8 (43.5 overs) (F.A.Rose 3-42); West Indies. Man of the Match: Not Awarded

Match 4 11th Jul 2000

Canterbury: West Indies lost to Zimbabwe by 70 runs. Zimbabwe 256 for 4 (50 overs) (G.J.Whittall 83, A.D.R.Campbell 77*, N.C.Johnson 51); West Indies 186 for 8 (50 overs) (N.A.M.McLean 50*). Man of the Match: G J Whittall

Match 5 13th Jul 2000

Old Trafford: England beat Zimbabwe by 8 wickets. Zimbabwe 114 (38.4 overs): England 115 for 2 (20.3 overs). Man of the Match: A Flintoff

Match 6 15th July 2000

Riverside: England beat West Indies by 10 wickets. West Indies 169 for 8 (50 overs) (B.C.Lara 54, A.D.Mullally 3-27); England 171 for 0 (35.2 overs) (M.E.Trescothick 87 A.J.Stewart 74*). Man of the Match: M E Trescothick

Match 7 16th July 2000

Riverside: Zimbabwe beat West Indies by 6 wkts. West Indies 287-5 (50 overs) (S L Campbell 105, B C Lara 87). Zimbabwe 290-4 (49.1 overs) (M W Goodwin 112 no, G W Flower 96 no). Man of the Match: M W Goodwin

Match 8 18th July 2000

Edgbaston: England beat Zimbabwe by 52 runs. England 262 for 8 (50 overs) (A.J.Stewart 101, H.H.Streak 3-59); Zimbabwe 210 for 9 (50 overs) (A.D.R.Campbell 60, N.C.Johnson 52, C.White 3-34). Man of the Match: A J Stewart

Match 9 20th July 2000

Trent Bridge: West Indies beat England by 3 runs. West Indies 195-9 (50 overs); England 192 all out (A.J.Stewart 100no). Man of the Match: C H Gayle

FINAL 22nd July 2000

Lord's: England beat Zimbabwe by 6 wickets Zimbabwe 169 for 7 (50 overs) (G.W.Flower 53*, D.Gough 3-20); England 170 for 4 (45.2 overs) (A.J.Stewart 97, H.H.Streak 3-30) Man of the Match: A J Stewart

Overall One Day International Records

Tunbridge Wells

1996/97

2000/1

1995/96

1999/00

1987/88

2000/01

1999

1983

1975

Vear

2000/1

1991/92

1993/94

1984/85

1980/81

1999/00

1999/00

1997/98

Yea

1999

1992

1995/96

1999/00

1996/97

1983

1975

1984

Player	Score	Teams	Venue
Saeed Anwar	194	Pakistan v India	Chennai
I.V.A.Richards	189*	West Indies v England	Old Trafford
S.T.Jayasuriya	189	Sri Lanka v India	Sharjah
G.Kirsten	188*	South Africa v UAE	Rawalpindi
S.R.Tendulkar	186*	India v New Zealand	Hyderabad
S.C.Ganguly	183	India v Sri Lanka	Taunton
I.V.A.Richards	181	West Indies v Sri Lanka	Karachi
Kapil Dev	175*	India v Zimbabwe	Tunbridge V
M.E.Waugh	173	Australia v West Indies	Melbourne
G.M.Turner	171*	New Zealand v East Africa	Edgbaston

Player	Figs	Teams	Venue
A.Muralitharan	7/30	Sri Lanka v India	Sharjah
Aaqib Javed	7/37	Pakistan v India	Sharjah
V.W.Davis	7/51	West Indies v Australia	Headingley
A.Kumble	6/12	India v West Indies	Calcutta
G.J.Gilmour	6/14	Australia v England	Headingley
mran Khan	6/14	Pakistan v India	Sharjah
C.E.H.Croft	6/15	West Indies v England	Arnos Vale
zhar Mahmood	6/18	Pakistan v West Indies	Sharjah
I.K.Olonga	6/19	Zimbabwe v England	Cape Town
3.C.Strang	6/20	Zimbabwe v Bangladesh	Nairobi

al	Teams	Venue
for 5	Sri Lanka v Kenya	Kandy
o for 2	India v New Zealand	Hyderabad
for 6	India v Sri Lanka	Taunton
for 9	Pakistan v Sri Lanka	Nairobi
for 7	England v Pakistan	Trent Bridge
) for 4	West Indies v Sri Lanka	Karachi
) for 6	Australia v New Zealand	Christchurch
) for 9	Sri Lanka v Pakistan	Singapore
) for 9	New Zealand v India	Rajkot
for 8	New Zealand v India	Nagpur

al	Teams	Venue	Year
	Pakistan v West Indies	Cape Town	1992/93
	Canada v England	Old Trafford	1979
	India v Sri Lanka	Sharjah	2000/1
	Sri Lanka v West Indies	Sharjah	1986/87
	India v Australia	Sydney	1980/81
	New Zealand v Pakistan	Sharjah	1985/86
	Scotland v West Indies	Leicester	1999
	South Africa v Australia	Sydney	1993/94
	Australia v England	Edgbaston	1977
	Australia v New Zealand	Adelaide	1985/86

Most Games Played

Player Mat	ches
M.Azharuddin (India)	334
Wasim Akram (Pakistan)	317
S.R.Waugh (Australia)	314
Salim Malik (Pakistan)	283
P.A.de Silva (Sri Lanka)	275
A.R.Border (Australia)	273
A.Ranatunga (Sri Lanka)	269
S.R.Tendulkar (India)	268
Ijaz Ahmed (Pakistan)	250
Inzamam-ul-Haq (Pakistan)	246
D.L.Haynes (West Indies)	238
S.T.Jayasuriya (Sri Lanka)	235
M.E.Waugh (Australia)	234
Javed Miandad (Pakistan)	233
Kapil Dev (India)	225
R.B.Richardson (West Indies)	224

A.C.Parore (New Zealand)

Leading 5 wicket Hauls		
Player 5 V	Vkts	Mtchs
Waqar Younis (Pakistan)	10	211
L.Klusener (South Africa)	6	113
Saqlain Mushtaq (Pakistan)	6	141
R.J.Hadlee (New Zealand)	5	115
M.Muralitharan (Sri Lanka)	5	165
Most Ducks		
	icks	Mtchs
	icks 25	Mtchs 317
Player Du	10110	
Player Du Wasim Akram (Pakistan)	25	317
Player Du Wasim Akram (Pakistan) R.S.Kaluwitharana (Sri Lanka)	25 20	317 160
Player Du Wasim Akram (Pakistan) R.S.Kaluwitharana (Sri Lanka) Salim Malik (Pakistan)	25 20 19	317 160 283

15

163

dina	5	Wicket	Hauls
see in g	•		illaalo

1987/88	D.J.Richardson (South Africa)	
1999/00	N.R.Mongia (India)	
1995/96	A.Flower (Zimbabwe)	
1999/00	M.V.Boucher (South Africa)	
1995/96	A.J.Stewart (England)	
	Leading Stumpings	
Year	Player Stumpi	ings
1992/93	Moin Khan (Pakistan)	66

Player Stumpi	ngs	Mtchs
Moin Khan (Pakistan)	66	182
R.S.Kaluwitharana (Sri Lanka)	64	155
N.R.Mongia (India)	44	140
I.A.Healy (Australia)	39	168
A.Flower (Zimbabwe)	30	165
Rashid Latif (Pakistan)	29	104
A.C.Gilchrist (Australia)	28	111
K.S.More (India)	27	94
A.C.Parore (New Zealand)	24	134
Salim Yousuf (Pakistan)	22	85

Leading Catches (ex Wkt-Keeners)

Leading Galones (ex whitheepers)				
Player C	Catches	Mtchs		
M.Azharuddin (India)	156	334		
A.R.Border (Australia)	127	273		
R.S.Mahanama (Sri Lanka	a) 109	213		
S.R.Waugh (Australia)	109	314		
M.E.Waugh (Australia)	105	234		
Most Centuries				
Player Ce	enturies	Mtchs		
S.R.Tendulkar (India)	28	268		
Saeed Anwar (Pakistan)	19	225		
M.E.Waugh (Australia)	18	234		
D.L.Havnes (West Indies)	17	238		

S.C.Ganguly (India)

B.C.Lara (West Indies)

C.G.Greenidge (West Indies) 11

I.V.A.Richards (West Indies) 11

16

14

164

190

128

187

A " S	PORT
--------------	------

43

45

54

55

63

64

68

69

70

70

Best Individual Scores

Best Innings Bowling

Player	Figs	Teams
M.Muralitharan	7/30	Sri Lanka v India
Aaqib Javed	7/37	Pakistan v India
W.W.Davis	7/51	West Indies v Australia
A.Kumble	6/12	India v West Indies
G.J.Gilmour	6/14	Australia v England
Imran Khan	6/14	Pakistan v India
C.E.H.Croft	6/15	West Indies v England
Azhar Mahmood	6/18	Pakistan v West Indies
H.K.Olonga	6/19	Zimbabwe v England
B.C.Strang	6/20	Zimbabwe v Bangladesh

Highest Team Totals

Total	Teams	Venue
398 for 5	Sri Lanka v Kenya	Kandy
376 for 2	India v New Zealand	Hyderab
373 for 6	India v Sri Lanka	Taunton
371 for 9	Pakistan v Sri Lanka	Nairobi
363 for 7	England v Pakistan	Trent Br
360 for 4	West Indies v Sri Lanka	Karachi
349 for 6	Australia v New Zealand	Christch
349 for 9	Sri Lanka v Pakistan	Singapo
349 for 9	New Zealand v India	Rajkot
348 for 8	New Zealand v India	Nagpur

Lowest Team Totals Tota

tal	Teams	Venue	,
	Pakistan v West Indies	Cape Town	1992
	Canada v England	Old Trafford	1
	India v Sri Lanka	Sharjah	200
	Sri Lanka v West Indies	Sharjah	1986
	India v Australia	Sydney	1980
	New Zealand v Pakistan	Sharjah	198
	Scotland v West Indies	Leicester	1
	South Africa v Australia	Sydney	1993
	Australia v England	Edgbaston	1
	Australia v Now Zoaland	Adolaido	109